

22-23 Climate Survey for Parents/Guardians

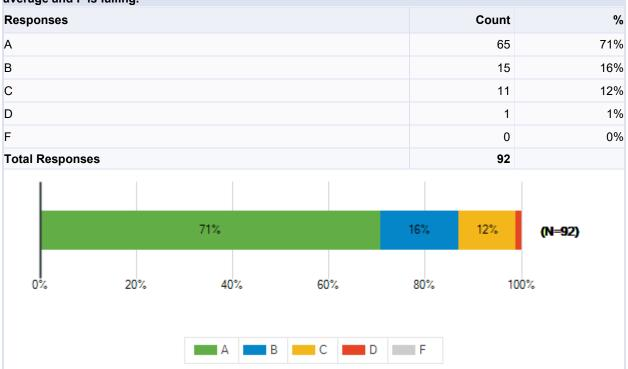
Survey Results

Carter Elementary

Lamar Consolidated ISD February 1 - 22, 2023



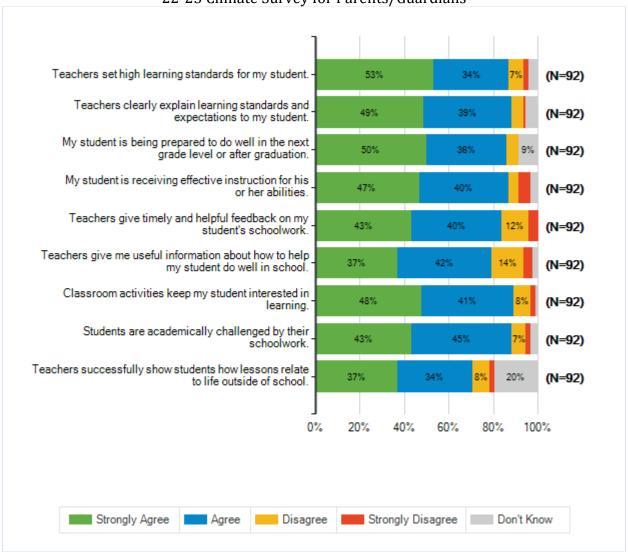
Students receive grades of A, B, C, D or F to report the quality of their work. What grade would you give the overall quality of the education at your student's school? On this scale, A represents outstanding, C is average and F is failing.



How strongly do you agree or disagree with each of the following statements?

Below are statements about the quality of education your student receives at this school. As you respond, please think about your experiences this school year.

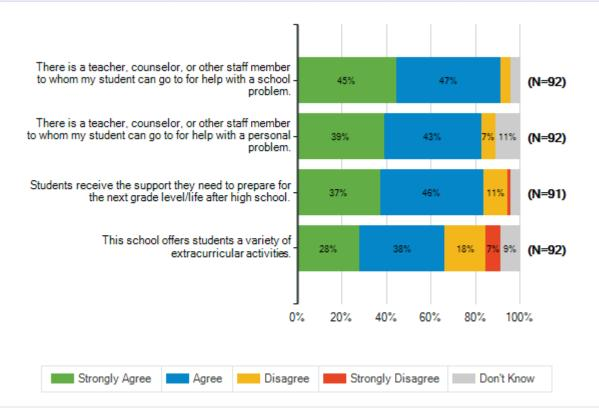
		Strongly Agree	Agree	Disagree	Strongly Disagree	Don't Know	Total Responses
	Teachers set high learning	49	31	6	2	4	
(a)	standards for my student.	53%	34%	7%	2%	4%	92
	Teachers clearly explain	45	36	5	1	5	
(b)	learning standards and expectations to my student.	49%	39%	5%	1%	5%	92
	My student is being prepared	46	33	5	0	8	
(c)	to do well in the next grade level or after graduation.	50%	36%	5%	0%	9%	92
	My student is receiving	43	37	4	5	3	
(d)	effective instruction for his or her abilities.	47%	40%	4%	5%	3%	92
	Teachers give timely and e) helpful feedback on my student's schoolwork.	40	37	11	4	0	
(e)		43%	40%	12%	4%	0%	92
	Teachers give me useful	34	39	13	4	2	
(f)		37%	42%	14%	4%	2%	92
	01 1: 1:	44	38	7	2	1	
(g)	Classroom activities keep my student interested in learning.	48%	41%	8%	2%	1%	92
	Students are academically	40	41	6	2	3	
(h)	challenged by their schoolwork.	43%	45%	7%	2%	3%	92
	Teachers successfully show	34	31	7	2	18	
(i)	students how lessons relate to life outside of school.	37%	34%	8%	2%	20%	92



How strongly do you agree or disagree with each of the following statements?

Below are statements about the support students receive at school. As you respond, please think about your experiences this school year.

		Strongly Agree	Agree	Disagree	Strongly Disagree	Don't Know	Total Responses
	There is a teacher, counselor, or other staff member to	41	43	4	0	4	
(a)	whom my student can go to for help with a school problem.	45%	47%	4%	0%	4%	92
	There is a teacher, counselor, or other staff member to (b) whom my student can go to for help with a personal problem.	36	40	6	0	10	
(b)		39%	43%	7%	0%	11%	92
	Students receive the support they need to prepare for the	34	42	10	1	4	
(c)	next grade level/life after high school.	37%	46%	11%	1%	4%	91
	This school offers students a	26	35	17	6	8	
(d)	variety of extracurricular activities.	28%	38%	18%	7%	9%	92

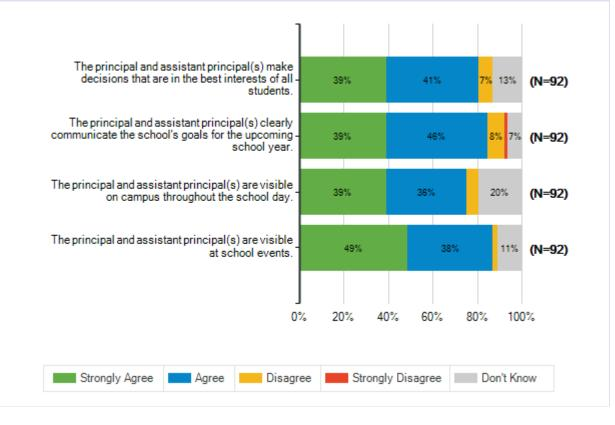


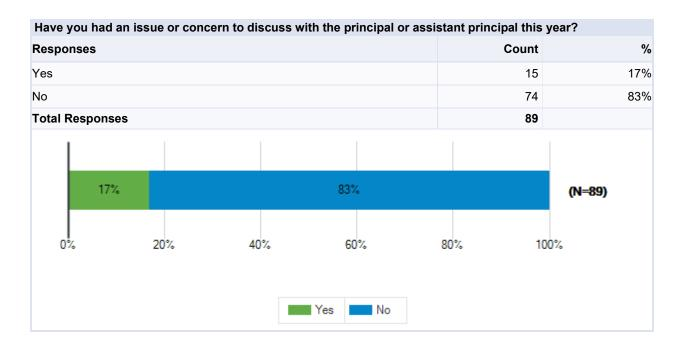
How strongly do you agree or disagree with each of the following statements? Below are statements about the support students receive at school. As you respond, please think about your experiences this school year. **Strongly** Strongly Total Agree Disagree **Don't Know** Disagree Responses **Agree** 3 31 46 11 1 My student receives support (a) that addresses his or her 92 34% 50% 12% 1% 3% individual needs. 3 44 39 5 1 (b) My student's teacher(s) is/are available when needed. 92 48% 42% 5% 1% 3% 2 2 My student is able to 44 44 0 (c) complete all of his/her assignments in a timely 92 2% 48% 48% 2% 0% manner. My student receives support that addresses his or her 34% (N=92)individual needs. My student's teacher(s) is/are available when needed. 48% 42% (N=92)My student is able to complete all of his/her 48% 48% (N=92)assignments in a timely manner. 80% 0% 20% 40% 60% 100% Strongly Disagree Strongly Agree Agree Disagree Don't Know

How strongly do you agree or disagree with each of the following statements?

Below are statements related to the principal and assistant principals. As you respond, please think about your experiences this school year.

		Strongly Agree	Agree	Disagree	Strongly Disagree	Don't Know	Total Responses
	The principal and assistant principal(s) make decisions	36	38	6	0	12	
(a)	that are in the best interests of all students.	39%	41%	7%	0%	13%	92
/L X	The principal and assistant principal(s) clearly (b) communicate the school's goals for the upcoming school year.	36	42	7	1	6	-00
(b)		39%	46%	8%	1%	7%	92
	The principal and assistant principal(s) are visible on	36	33	5	0	18	
(c)	c) campus throughout the school day.	39%	36%	5%	0%	20%	92
	The principal and assistant d) principal(s) are visible at school events.	45	35	2	0	10	
(d)		49%	38%	2%	0%	11%	92



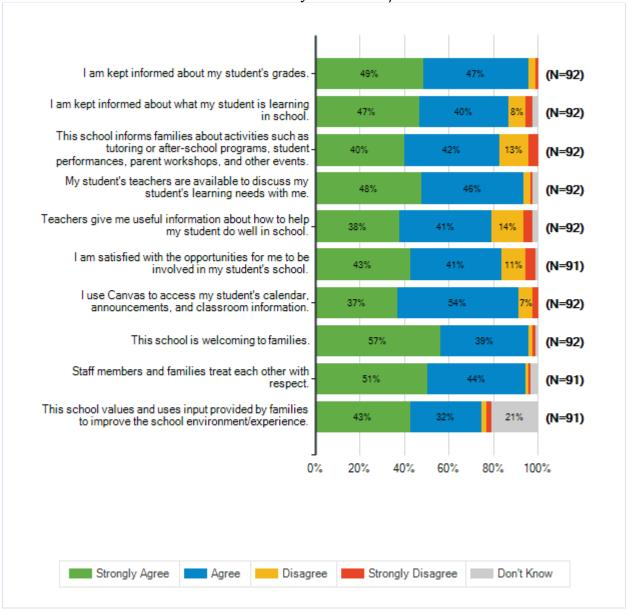


r she was available to you.	6 40%	27%	2	3	0	
you.	40%	27%				
		2170	13%	20%	0%	15
r she was courteous	6	6	1	1	1	
ened to your าร.	40%	40%	7%	7%	7%	15
	6	7	0	2	0	
	40%	47%	0%	13%	0%	15
r abo recolved your	4	4	3	3	1	
ns.	27%	27%	20%	20%	7%	15
		, , , , ,			(13)
he or she w	as available t	o talk to you	40%	27%	13% 20% (N=15)
he or she was cour	teous and list	concerns.	40%	40%	<mark>7% 7%</mark> 7% (N=15)
he or she respor	ided to your c profession	oncerns in a onal manner.	40%	47%	13%	N=15)
he or sh	e resolved yo	our concerns	27%	27% 20%	20% 7% (N=15)
					_	
]	000	40% 60%	80% 100%	
	he or she was cour he or she respon	r she responded to sional manner. 40% r she resolved your ns. 27% he or she was available to he or she was courteous and list he or she responded to your coprofession	he or she was available to talk to your concerns. he or she responded to your concerns. he or she responded to your concerns in a professional manner. he or she responded to your concerns. he or she responded to your concerns.	r she responded to sional manner. 40% 47% 0% r she resolved your ns. 27% 27% 20% he or she was available to talk to you. he or she was courteous and listened to your concerns. he or she responded to your concerns in a professional manner. 40% 40% 40% 40% 40% 40% 40% 40	r she responded to sional manner. 4	r she responded to siconal manner. 40% 47% 0% 13% 0% omcerns in a siconal manner. 4 4 4 3 3 3 1 common of the state of t

How strongly do you agree or disagree with each of the following statements?

Below are statements about the relationship between you and your student's school. As you respond, please think about your experiences this school year.

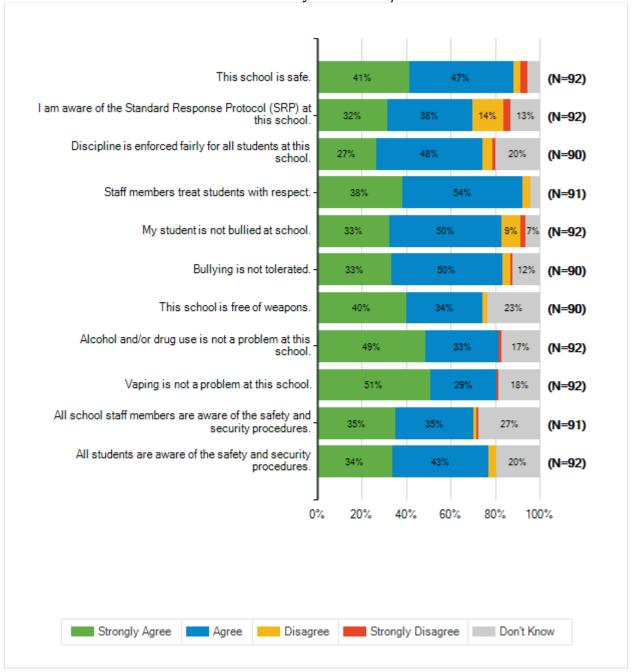
Pie	ase think about your experie		onoon year.		Ctronaly		Total
		Strongly Agree	Agree	Disagree	Strongly Disagree	Don't Know	Total Responses
	I am kept informed about my	45	43	3	1	0	
(a)	student's grades.	49%	47%	3%	1%	0%	92
	I am kept informed about	43	37	7	3	2	
(b)	what my student is learning in school.	47%	40%	8%	3%	2%	92
	This school informs families about activities such as tutoring or after-school programs student	37	39	12	4	0	
(c)	programs, student performances, parent workshops, and other events.	40%	42%	13%	4%	0%	92
	My student's teachers are	44	42	3	1	2	
(d)	available to discuss my student's learning needs with me.	48%	46%	3%	1%	2%	92
	Teachers give me useful information about how to help my student do well in school.	35	38	13	4	2	
(e)		38%	41%	14%	4%	2%	92
	I am satisfied with the	39	37	10	4	1	
(f)	opportunities for me to be involved in my student's school.	43%	41%	11%	4%	1%	91
	I use Canvas to access my	34	50	6	2	0	
(g)	student's calendar, announcements, and classroom information.	37%	54%	7%	2%	0%	92
	This ashaal is walsoming to	52	36	2	1	1	
(h)	This school is welcoming to families.	57%	39%	2%	1%	1%	92
<i>(</i>	Staff members and families	46	40	1	1	3	
(i)	treat each other with respect.	51%	44%	1%	1%	3%	91
	This school values and uses	39	29	2	2	19	
(j)	input provided by families to improve the school environment/experience.	43%	32%	2%	2%	21%	91



How strongly do you agree or disagree with each of the following statements?

Below are statements related to safety and behavior. As you respond, please think about your experiences this school year.

this	s school year.						
		Strongly Agree	Agree	Disagree	Strongly Disagree	Don't Know	Total Responses
		38	43	3	3	5	
(a)	This school is safe.	41%	47%	3%	3%	5%	92
	I am aware of the Standard	29	35	13	3	12	
(b)	Response Protocol (SRP) at this school.	32%	38%	14%	3%	13%	92
	Discipline is enforced fairly for	24	43	4	1	18	
(c)	all students at this school.	27%	48%	4%	1%	20%	90
	Staff members treat students	35	49	3	0	4	
(d)	Staff members treat students with respect.	38%	54%	3%	0%	4%	91
	My student is not bullied at	30	46	8	2	6	
(e)	school.	33%	50%	9%	2%	7%	92
		30	45	3	1	11	
(f)	Bullying is not tolerated.	33%	50%	3%	1%	12%	90
	This school is free of	36	31	2	0	21	
(g)	weapons.	40%	34%	2%	0%	23%	90
	Alcohol and/or drug use is not	45	30	0	1	16	
(h)	Alcohol and/or drug use is not a problem at this school.	49%	33%	0%	1%	17%	92
	Vaping is not a problem at	47	27	0	1	17	
(i)	this school.	51%	29%	0%	1%	18%	92
	All school staff members are	32	32	1	1	25	
(j)	aware of the safety and security procedures.	35%	35%	1%	1%	27%	91
	All students are aware of the	31	40	3	0	18	
(k)	safety and security procedures.	34%	43%	3%	0%	20%	92

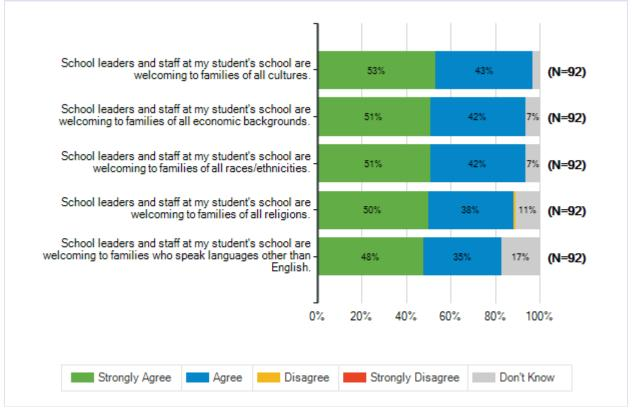


How strongly do you agree or disagree with each of the following statements? Below are statements related to how the school is managed. As you respond, please think about your experiences this school year. **Strongly** Strongly Total Agree Disagree **Don't Know** Disagree Responses **Agree** 53 0 2 36 1 (a) My student's school is clean. 92 58% 39% 0% 1% 2% 3 45 36 4 4 (b) My student has the resources needed for classes. 92 49% 4% 3% 4% 39% My student's school is well-51 38 0 1 2 maintained, with working air (c) conditioning and heat, 92 0% 2% 55% 41% 1% adequate lighting, and wellkept grounds. My student's school is clean. 58% (N=92)My student has the resources needed for classes. 49% 39% (N=92)My student's school is well-maintained, with working air conditioning and heat, adequate lighting, and-55% 41% (N=92)well-kept grounds. 0% 20% 40% 60% 80% 100% Strongly Disagree Strongly Agree Agree Disagree Don't Know

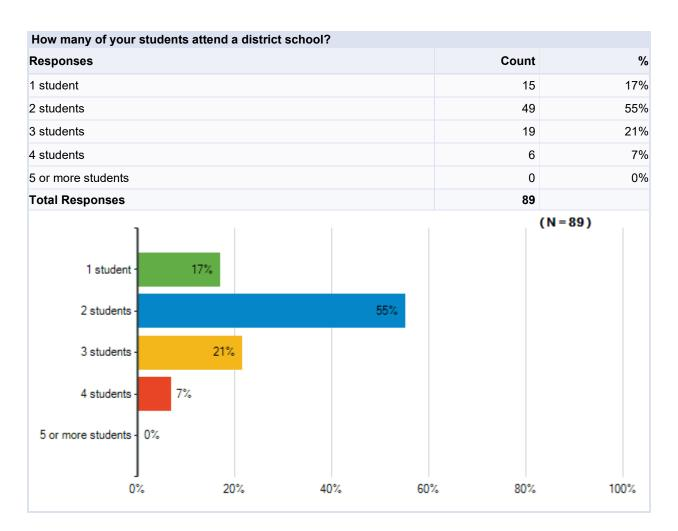
Culture and ClimateThinking about Carter Elementary , how strongly do you agree or disagree with each of the following statements?

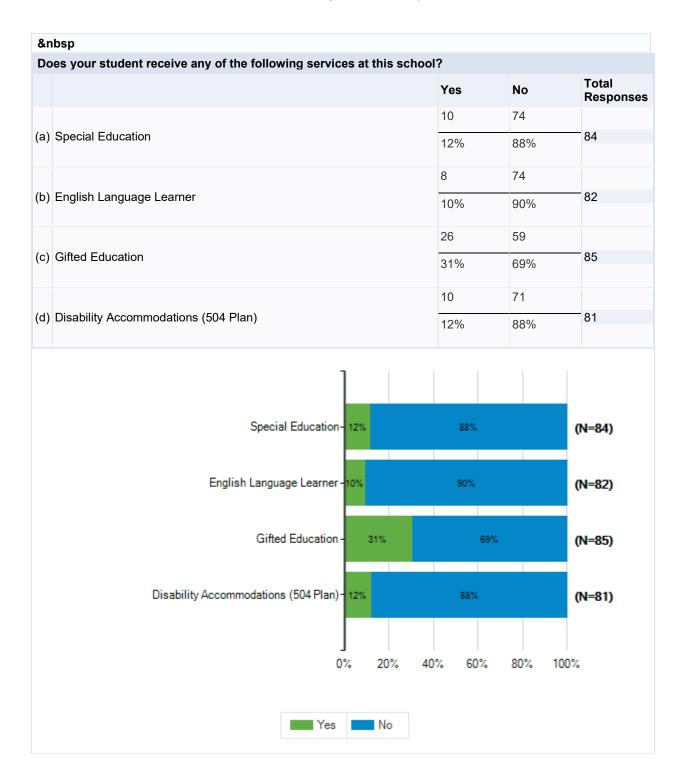
Culture and ClimateThinking about Carter Elementary , how strongly do you agree or disagree with each of the following statements?

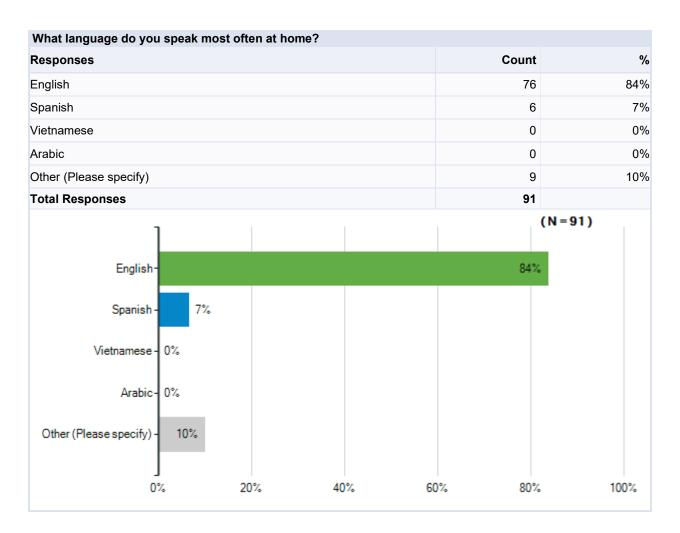
		Strongly Agree	Agree	Disagree	Strongly Disagree	Don't Know	Total Responses
	School leaders and staff at my student's school are	49	40	0	0	3	
(a)	welcoming to families of all cultures.	53%	43%	0%	0%	3%	92
	School leaders and staff at my student's school are	47	39	0	0	6	
(b)	welcoming to families of all economic backgrounds.	51%	42%	0%	0%	7%	92
	School leaders and staff at my student's school are welcoming to families of all races/ethnicities.	47	39	0	0	6	
(c)		51%	42%	0%	0%	7%	92
	School leaders and staff at my student's school are	46	35	1	0	10	
(d)	welcoming to families of all religions.	50%	38%	1%	0%	11%	92
	School leaders and staff at my student's school are	44	32	0	0	16	
(e) welcoming to far	welcoming to families who speak languages other than English.	48%	35%	0%	0%	17%	92



Responses				Count	%
Pre-Kindergarten				1	1%
Kindergarten				7	8%
Grade 1				9	10%
Grade 2				10	11%
Grade 3				15	17%
Grade 4				9	10%
Grade 5				37	42%
Grade 6				0	0%
Grade 7				0	0%
Grade 8				0	0%
Grade 9				0	0%
Grade 10				0	0%
Grade 11				0	0%
Grade 12				0	0%
Total Responses				88	
Pre-Kindergarten - 1% Kindergarten - 8% Grade 1 - 10% Grade 2 - 11% Grade 3 - 10% Grade 4 - 10% Grade 5 - 0% Grade 6 - 0% Grade 7 - 0% Grade 8 - 0% Grade 9 - 0% Grade 10 - 0% Grade 11 - 0%	17%	42%		(N = 8	58)
Grade 12 - 0% 0%	20%	40%	60%	80%	100%







What are the best ways for the so	hool to communic	ate with you about	your student's edu	ucation?
Responses			Count	%
Mail			10	11%
Email			83	92%
Telephone			45	50%
Website			13	14%
Notices brought home by student			40	44%
In-person meetings			25	28%
Other (Please specify)			5	6%
Total Unique Responses			90	
Total Responses			221	
Mail - Email - Telephone -	11%	50%		92%
Website-	14%			
Notices brought home by student-		44%		
In-person meetings	28%			
Other (Please specify)	6%			
0%	20%	40%	60% 8	0% 100%

Note: Multiple answers per participant possible. Percentages added may exceed 100 since a participant may select more than one answer for this question.

How did you learn about this survey?		
Responses	Co	ount %
Email		65 71%
District All-Call system (Skylert)		0 0%
District website		2 2%
Facebook		6 7%
Twitter		1 1%
Notice brought home by student		10 11%
From another parent		2 2%
From a District employee		1 1%
Local news media (TV, radio, newspaper, website)		0 0%
Other (Please specify)		4 4%
Total Responses		91
Email - District All-Call system (Skylert) - 0% District website - 2% Facebook - 7% Twitter - 1% Notice brought home by student - 11% From another parent - 2% From a District employee - 1% Local news media (TV, radio, newspaper, website) - 0%	717	
Other (Please specify) - 4% 0% 2	0% 40% 60%	80% 100%